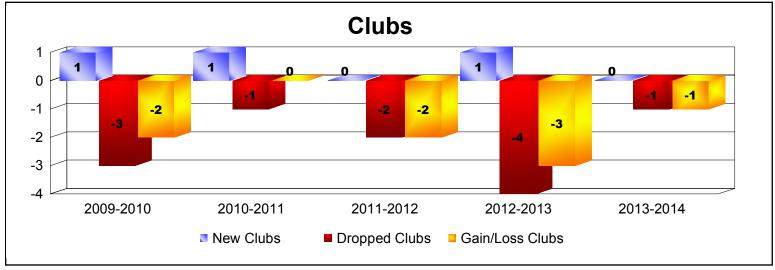
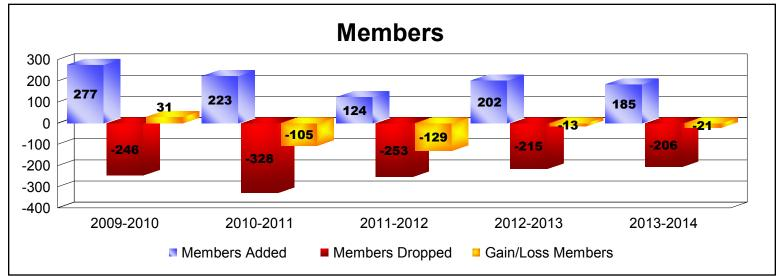
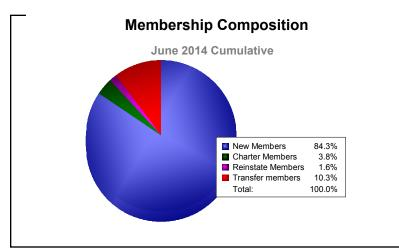
District 2 T2

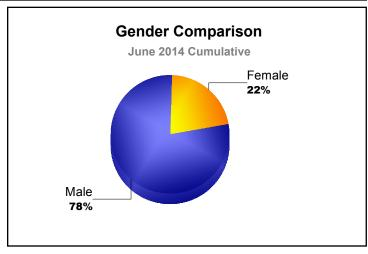
As of June 2014 Cumulative

Year	New Clubs	Dropped Clubs	Gain/ Loss Clubs	New Members	Charter Members	Reinstate Members	Transfer Members	Total Member Added	Total Members Dropped	Gain/ Loss Members
2009-2010	1	-3	-2	237	26	5	9	277	-246	31
2010-2011	1	-1	0	167	42	9	5	223	-328	-105
2011-2012	0	-2	-2	110	0	6	8	124	-253	-129
2012-2013	1	-4	-3	157	24	5	16	202	-215	-13
2013-2014	0	-1	-1	156	7	3	19	185	-206	-21
Average	1	-2	-2	165	20	6	11	202	-250	-47









MBR0065 Page 1 of 1 9/2/2014 12:28:12PM